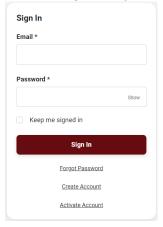


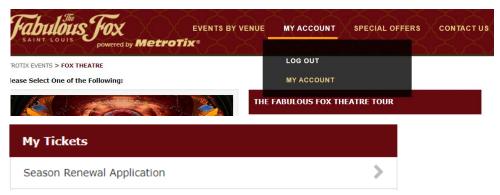
## STEPS TO COMPLETE AN ONLINE RENEWAL

NOTE: If you wish to use a Fabulous Fox Gift Card for your renewal, please call the Season Ticket Office.

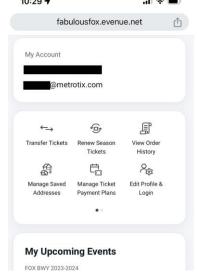
- 1. Click the "RENEW NOW" button at <a href="https://www.fabulousfox.com/renew">www.fabulousfox.com/renew</a>.
- 2. SIGN IN: If you have logged into your Fox Theatre account before, you can enter your email address and password. If not, click on the "Activate Account" button to login with your account number and PIN.



3. > IF ON DESKTOP: click "MY ACCOUNT" and then "Season Renewal Application" to view your eligible season ticket renewal applications.

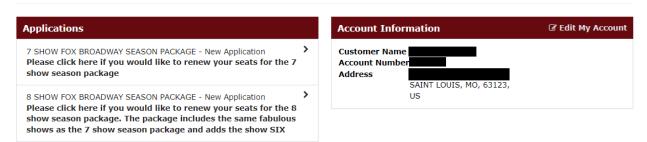


> IF ON MOBILE, click "Renew Season Tickets."



4. This season, you have the choice of an **8-Show package** (which includes the musical *SIX*) or a **7-show package** (which does NOT include *SIX*). Click the application for the package of your choice.

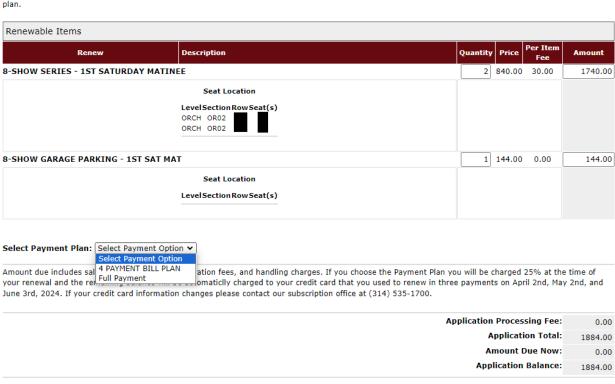
## **Renewal Applications**



5. Once you have made your selection, you will be directed to the renewal form. Your season package information will be listed at the top of the form and cannot be changed during the renewal process. If you already have a garage parking package, it will also be listed here. If you do not have a garage parking package, you will have the opportunity to add it after completing the renewal form. (Note: Garage Parking Packages are not available for the Thursday Matinee.)

## **8 SHOW FOX BROADWAY SEASON PACKAGE**

Thank you for your commitment to the Fabulous Fox Theatre! To finalize your 2024-2025 Fabulous Fox Broadway Subscription renewal, please complete and submit the order form below today. This form must be completed and submitted to secure your seats. You will have the option to pay in full or select a payment plan.

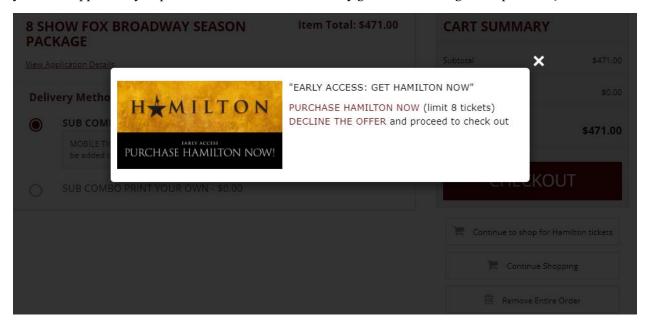


6. At the bottom of the form, please select your payment option of either "4 Payment Bill Plan" or "Full Payment." If you choose the 4 Payment Bill plan, 25% will be charged during your renewal. The remaining payments will be charged to the same credit card on or around April 2<sup>nd</sup>, May 2<sup>nd</sup>, and June 3rd.

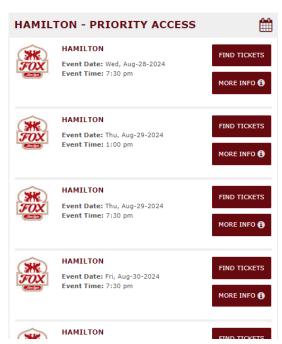
Add To Cart

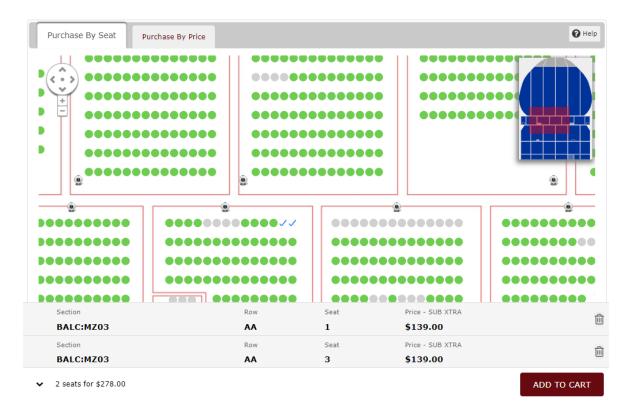
7. Now click the "Add to Cart" button at the bottom of the page, which will take you to the next step.

- 8. Here you will see a pop up box inviting you to take advantage of the Priority Purchase opportunity for *HAMILTON*. *HAMILTON* is a Broadway special in season and is not included in your 8-show or 7-show ticket package. You may purchase up to 8 total tickets now while renewing your season ticket package. You may select any available performance(s)/seat location for your *HAMILTON* purchase. Your regular subscriptions seats are not guaranteed.
  - > If you would like to purchase *HAMILTON* tickets, select "PURCHASE HAMILTON NOW."
  - > If you do NOT wish to purchase *HAMILTON* tickets now, click "DECLINE THE OFFER." By declining the offer, your next opportunity to purchase tickets will be once they go on sale to the general public in June.

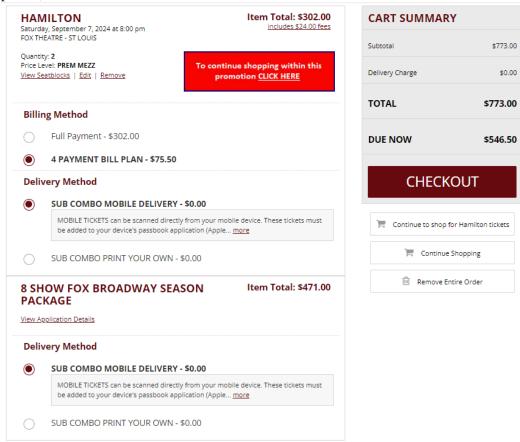


9. If purchasing *HAMILTON* tickets, you will see all the available events. Choose the event you wish to attend and select any seats you wish to purchase, up to 8 total seats per account. Click "Add to Cart" to add your selection to your order.

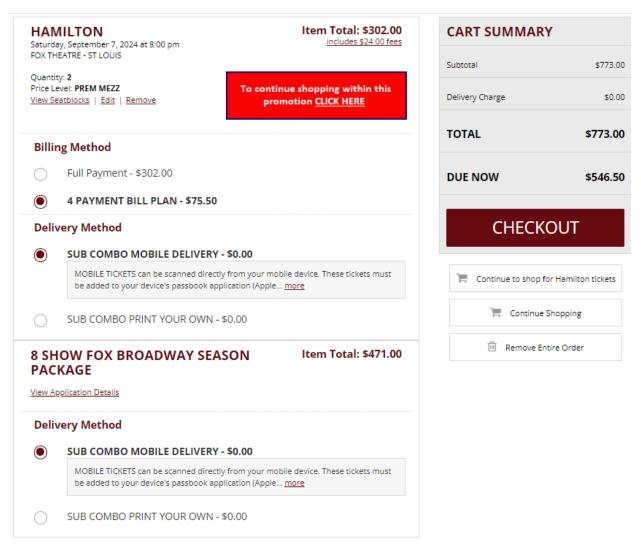




10. If you would like to purchase another *HAMILTON* performance (up to 8 tickets total per account) or purchase Advanced Garage Parking for your performance, click the red box that says "To continue shopping within this promo, Click Here" to make additional selections.



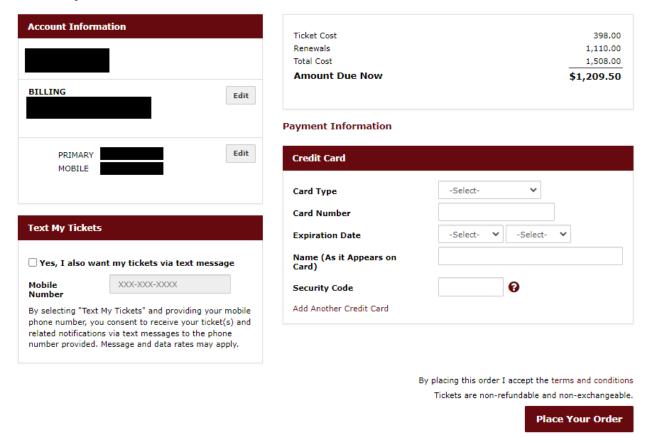
- 11. Once you have finished adding items to your cart, choose whether to Pay in Full or whether to add the 4 Payment Bill Plan for EACH item in your shopping cart.
- 12. Choose whether you would like the tickets emailed to you in a Mobile format to download to your phone OR in a printable PDF format to Print-Your-Own ticket for EACH item in your cart. All tickets purchased during your Season Ticket Renewal will be delivered in June.



NOTE: Clicking "Remove Entire Order" in your shopping cart during this process will only cancel this transaction and will NOT cancel your subscription. You may return to this page to complete your renewal at a later time, however, you will begin with Step 1.

- 13. When you are ready to complete your order, click CHECKOUT.
- 14. A pop-up with the standard MetroTix.com Terms & Conditions will appear. Click "I Agree" to proceed to the payment page.
- 15. Finally, enter your credit card information and click Place Your Order to complete your Season Ticket Renewal.

## **Enter Payment Information**



A confirmation screen will appear to show that your transaction is complete. You will also receive a confirmation email for your order within about 15 minutes of your purchase.

Please note: Season Ticket Orders are not eligible for the "Text My Tickets" option.

Tickets will be delivered to you in June. Once you receive your tickets you will have the opportunity to request performance Exchanges, use your SWAP ONE for the season, and purchase tickets to the Broadway Specials. For additional information, please visit <a href="https://www.fabulousfox.com/renew">www.fabulousfox.com/renew</a>.

Thank you for renewing your Fabulous Fox Season Tickets!